MyLegion.Org

HQ Transfer Invitations
Labels & Letters

What is the purpose of this listing?

- These are invitations for individuals in Post 1982 (AD or MN) to transfer to your post.
- The letters are preprinted and can be edited to fir your posts needs
- Mailing Labels are also available

How do I get to the Letters and Labels

- Once logged into MyLegion.Org go to:
- Reports/Labels
- Post Reports
- Revitalizations
- HQ Transfer Invitations Labels
 - <u>OR</u>
- HQ Transfer Invitations Letters



Required Information for the Labels

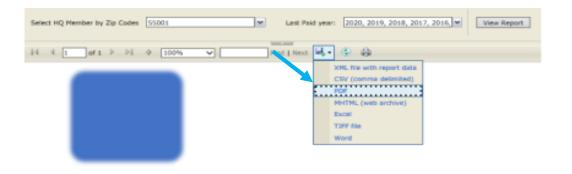
- Enter Zip Code You can enter as many Zip Codes as you wish
- Select the Last Paid You can go back to 2015 and you can select as many years as you wish

All items must be entered before selecting "View Report"



Printing the Labels

 On the Export drop down menu icon select PDF



- If you get another window that asks if you want to Open or Save the file – Open the file
- The labels will need to be printed on AVERY 5160 or equivalent

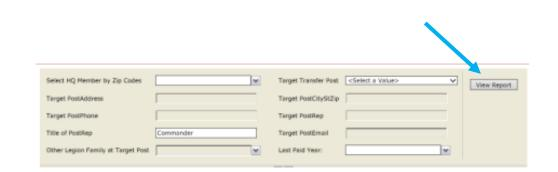


Required Information for the Letters

- Select HQ Member by Zip Codes

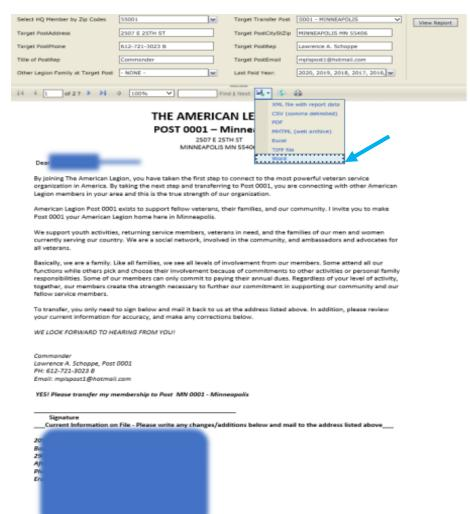
 Can enter as many Zip Codes as
 you wish
- Target Transfer Post The post you want the member to transfer to
- Other Legion Family at Target
 Post If you have an Auxiliary,
 SAL or Riders you can include
 them in your letter. If none,
 select none.
- Select the Last Paid You can go back to 2015 and you can select as many years as you wish
- The other information can be edited if need be

All items must be entered before selecting "View Report"



Printing the Letters

On the Export drop down menu icon select Word



 If you get another window that asks if you want to Open or Save the file – Open the file

 You will need to Enable Editing once the spreadsheet comes up.



- These letters are for those members in Post 1982 (MN or AD), either current or expired
- The letters can be change in anyway to fit your posts needs, but changing one letter does not change them all
- If the member is current (paid for current year) they only need to sign the letter and send it back. This letter needs to go to Department to initiate the transfer
- If the member is not current, they will need to pay their dues to the post. THIS IS NOT STATED IN THE LETTER. Something will need to be added to include the amount of the dues.
- If you get a signed letter back with the members dues, you can process that member as a transfer using the Process Membership on MyLegion.Org or you can send the signed letter along with Parts 1 & 2 of the 3 part membership card and the appropriate dollar amount to Department.